

SIME DARBY BERHAD

CIMB 11th Annual Malaysia Corporate Day 4th January 2019



Disclaimer



This document is strictly confidential to the recipient. It is being supplied to you solely for your information and may not be reproduced, redistributed or passed on, directly or indirectly, to any other person or published, in whole or in part, for any purpose. Upon request, you shall promptly return this document all other information made available in connection with this document, without retaining any copies. The distribution of this document in other jurisdictions may be restricted by law, and persons into whose possession this document comes should inform themselves about, and observe, any such restrictions.

This document does not constitute and is not an offer or invitation to sell, or any solicitation of any offer to subscribe for or purchase any securities of any company referred to in this document in any jurisdiction. The companies referred to herein have not registered and do not intend to register any securities under the US Securities Act of 1933, as amended (the "Securities Act"), and any securities may not be offered or sold in the United States absent registration under the Securities Act or an exemption from registration under the Securities Act. By attending the presentation you will be deemed to represent, warrant and agree that to the extent that you purchase any securities in any of the companies referred to in the presentation, you either (i) are a "qualified institutional buyer" within the meaning of Rule 144A under the Securities Act, or (ii) you will do so in an "offshore transaction" within the meaning of Regulation S under the Securities Act.

By attending this presentation and accepting a copy of this document, you represent and warrant that (i) you have read and agreed to comply with the contents of this notice; (ii) you will maintain absolute confidentiality regarding the information contained in this document including information presented orally or otherwise in accordance with your confidentiality obligation; and (iii) you are lawfully able to receive this document and attend this presentation under the laws of other jurisdiction in which you are subjected and other applicable laws.

This document is for the purposes of information only and is not intended to form the basis of any investment decision. This presentation may contain forward-looking statements by Sime Darby Berhad that reflect management's current expectations, beliefs, intentions or strategies regarding the future and assumptions in light of currently available information. These statements are based on various assumptions and made subject to a number of risks, uncertainties and contingencies and accordingly, actual results, performance or achievements may differ materially and significantly from those discussed in the forward-looking statements. Such statements are not and should not be construed as a representation, warranty or undertaking as to the future performance or achievements of Sime Darby Berhad and Sime Darby Berhad assumes no obligation or responsibility to update any such statements.

No representation or warranty, express or implied, is given by or on behalf of Sime Darby Berhad or its related corporations (including without limitation, their respective shareholders, directors, officers, employees, agents, partners, associates and advisers) (collectively, the "Parties") as to the quality, accuracy, reliability, fairness or completeness of the information contained in this presentation or its contents or any oral or written communication in connection with the contents contained in this presentation (collectively, the "Information"), or that reasonable care has been taken in compiling or preparing the Information. None of the Parties shall be liable or responsible for any budget, forecast or forward-looking statements or other projections of any nature or any opinion which may have been expressed or otherwise contained or referred to in the Information.

The Information is and shall remain the exclusive property of Sime Darby Berhad and nothing herein shall give, or shall be construed as giving, to any recipient(s) or party any right, title, ownership, interest, license or any other right whatsoever in or to the Information herein. The recipient(s) acknowledges and agrees that this presentation and the Information are confidential and shall be held in complete confidence by the recipient(s).

All the images, pictures and photos including design drawings in relation to the company's property development projects contained in this document are artist impression only and are subject to variation, modifications and substitution as may be recommended by the company's consultants and/or relevant authorities.

Table of Contents



Section		Page
1.	Sime Darby Berhad	3
2.	Motors Division	15
3.	Industrial Division	25
4.	Logistics Division	35
5.	Healthcare Division	39
6.	Others	41
7.	Appendices	43



Company overview

Latest Developments (1/2)







FY18 results

- Sime Darby Berhad reported strong set of numbers for FY2018
- Revenue RM33.8bn | PBIT RM1,074m | Net Profit RM618m | Core net profit RM835m (36% increase YoY)
- · Largely attributed to mining recovery in Australia and increased infrastructure spend in China
- Motors was impacted by the losses from the exit of the BMW business in Vietnam (RM199m)
- Industrial order book up by 94% from RM1.4bn to RM2.7bn due to Australia mining recovery



Monetisation of non-core assets

- Weifang Water: Sale completed in Sept 2018 for RM275m, recording a post-tax gain of RM65m
- Ports: Sale process underway
- Review of non-core and non-strategic businesses within Motors and Industrial completed. Asset rationalization in progress.



BMW Engine Assembly

- · May 2018: SDB officiated the opening of new BMW engine assembly facility in Kulim, Kedah
- Plant produces ~10,000 engines a year and increases the local content of our cars, making them
 more cost competitive
- Plant is the **second BMW engine plant in the region** after Thailand.
- Assembly is a key component in our strategy as Motors is looking to assemble more marques



New political landscape in Malaysia

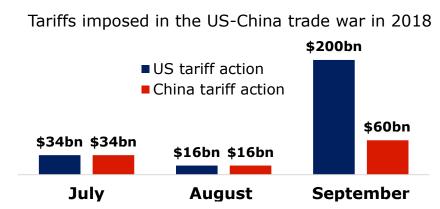
- Impact of the new government which came into power following the 9 May elections:
 - Tax: Removal of GST drove motor sales during the tax holiday. SST began on 1 Sept; CKD BMW prices are lower due to tax structure
 - Review of infra projects: Expected delay/cancellation of large projects (ECRL, HSR) may lead to lower equipment sales
- Impact of the Pakatan government's Budget 2019:
 - Motors: **Subsidy on RON95** will benefit sales of mass market brands
 - Industrial: RM5bn for Sabah and RM4bn for Sarawak for infra spending to benefit CAT
 - Healthcare: Initiatives to encourage **medical tourism** (RM20m) will benefit RSDH

Latest Developments (2/2)

Minimal direct impact due to localization









Motors Industrial

Direct **Impact**

- manufactured locally
- Bestselling BMW models in China are 3 series, 5 series, Minimal impact as ~95% of machine sales are from 7 series and X5 (50% of sales)
- All are locally assembled except for the X5 which is Some parts are imported from the US, but if China CBU from the US (11% of sales)
- Minimal impact as 75% of BMWs sold in China are CAT equipment sold in China are sourced from China, Indonesia, India, Thailand, Brazil, UK
 - factories in China
 - imposes tariffs on these, CAT will be able to source these parts from Korea or Japan

Indirect Impact

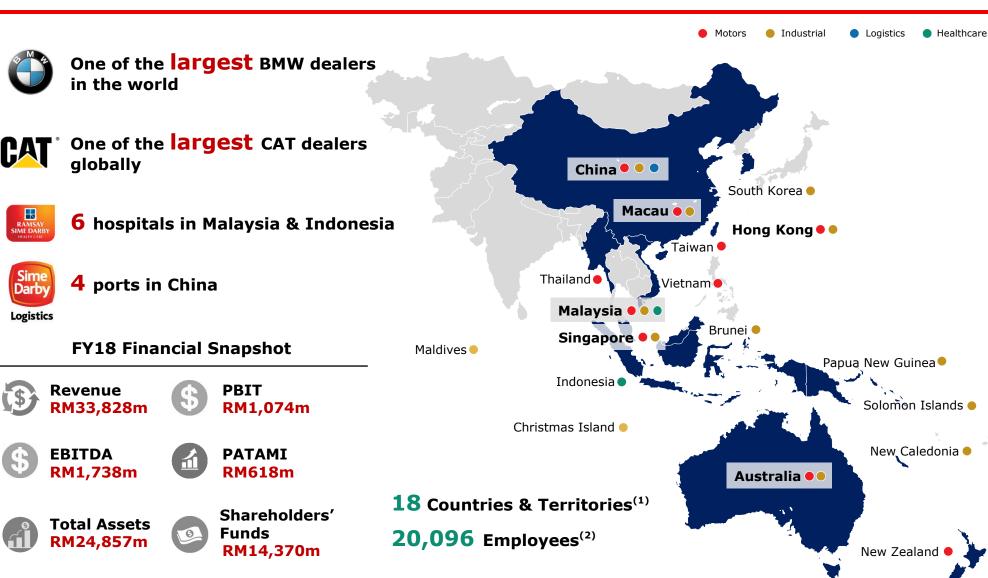
Delayed purchases: BMW cars are "nice to have" but not "must have" products, hence, customers may hold back purchases if consumer sentiment is weak.

- No negative sentiment observed by China team for **CAT products** as they are still preferred by customers for being best in class.
- Infra spending: China plans to put more money into infrastructure projects to help soften the blow to the economy from the China-US trade war. This should spur equipment sales.

Sime Darby Berhad

Sime Darby

Leading trading company in APAC with strong partnerships with premium brands



⁽¹⁾ Geographical footprint defined as locations in which Sime Darby Berhad has assets or employees, and includes JV's operations (i.e. Ramsay Sime Darby Health Care operates in Indonesia); (2) As at September 2018. Excludes employees of Ramsay Sime Darby Healthcare

Business Overview

Diversified trading and logistics company; valuable healthcare component

Motors



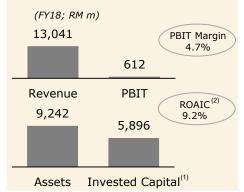
- Retail, distribution and assembly businesses
- Presence in 10 countries & territories across APAC, over 40 years experience
- Represents 31 brands, ranging from luxury brands (e.g. BMW, Porsche, Rolls Royce) to mass market brands (e.g. Ford, Hyundai), as well as trucking names (e.g. Hino and Mack)
- BMW dealer since 1972 and is the second largest BMW dealer group globally

(FY18; RM m) 20,341 PBIT Margin 2.7% 543 Revenue **PBIT** ROAIC(2) 10,870 7.9% 7,701 Invested Capital (1)

Industrial



- Comprehensive range of equipment and services, i.e., new and used machine and engine sales, rental and full range of product support services
- Network of more than 109 branches throughout APAC
- Balanced sectoral exposure in mining, construction, forestry, marine and energy
- Also provides comprehensive range of industrial solutions via Allied Brands and Energy Solutions
- CAT dealer since 1929 and is the third largest CAT dealer globally

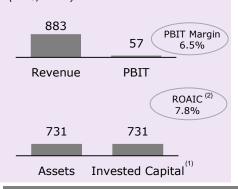


Healthcare



50:50 JV with Ramsay Healthcare for the management of hospitals and provision of healthcare services



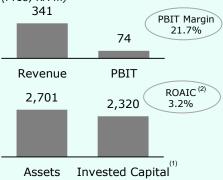


Logistics



- Ports and logistics in Shandong, Eastern China
- Entered Shandong in 2005 and is currently the largest multipurpose port in Yellow Delta River, Shandong

(FY18; RM m)



Others



12% stake in Eastern & Oriental

- Own c.8,800 acres of land in the Malaysia Vision Valley region and 4 corporate towers in Ara Damansara
- MALAYSIA VISION VALLEY _ 30% stake in Tesco Malaysia
 - Provision of shared services to all Sime Darby pure TESCO plays
 - Insurance broking services in Malaysia, Singapore, Hong Kong and Thailand

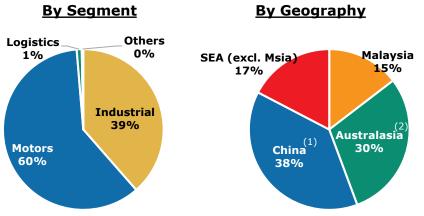
FY2018: Segmental Information



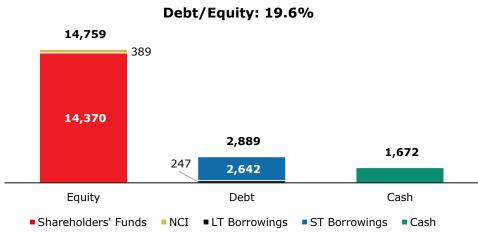
Diversified exposure across segments and geographies, low gearing for expansion

(FYE June 2018; RM mm)

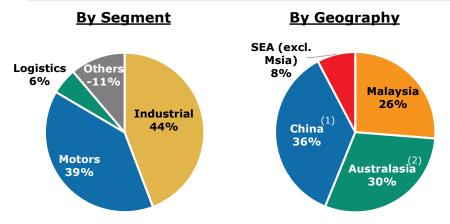
Total Revenue



Revenue: RM33,828m



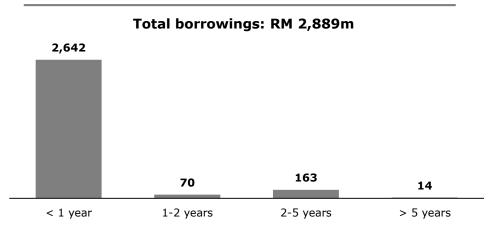
Total PBIT



PBIT: RM1,074m

Total Borrowings (By maturity)

Capital Structure



FY2018 Financial Results

Reported Profit: 12 Months ended 30 June 2018



In RM Million	FY2018	FY2017	YoY %
Revenue	33,828	31,087	8.8
PBIT	1,074	784	37.0
Finance income ⁽¹⁾	104	512	
Finance costs	(113)	(289)	
Profit before tax	1,065	1,007	5.8
Taxation	(380)	(212)	
Profit from continuing operations	685	795	(13.8)
Non-controlling interests & Perpetual	(67)	(180)	
Net profit from continuing operations	618	615	0.5
Net profit from discontinued operations (Plantation & Property)	1,301	1,823	
Net profit attributable to owners of the Company	1,919	2,438	

FY2018 Financial Results

Core Net Profit: 12 Months ended 30 June 2018



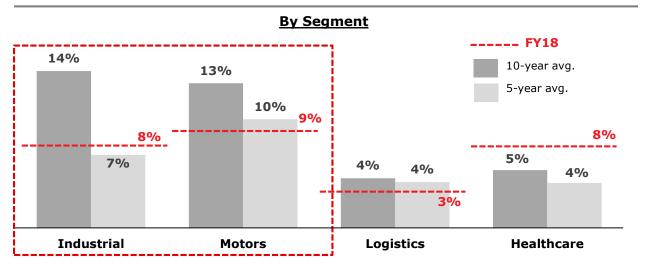
In RM Million	FY2018	FY2017	YoY %
Reported PBIT	1,074	784	37.0
Adjustments			
 Disposal of/compensation from properties 	(238)	(30)	
Bucyrus impairment	-	257	
Motors Vietnam	199 ⁽¹⁾	66	
Impairment of equity in E&O	103	-	
Disposal of E&O shares/warrants	-	(35)	
Yayasan Sime Darby – deconsolidated in Q3	85 ⁽²⁾	27	
ONGC Provision	28	-	
Net corporate forex gain	(23)	(120)	
Core PBIT	1,228	949	29.4
Net finance costs	(56)	(137)	
Tax expense	(282)	(140)	
Non controlling interests	(55)	(59)	
Core Net Profit	835	613	36.2

Segmental Financials

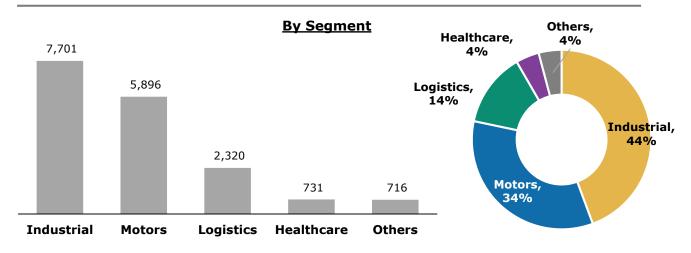


Core businesses of Motors and Industrial provide good ROAIC

Historical ROAIC (FY18 ROAIC vs 10-year and 5-year average)



Invested Capital as at 30 June 2018



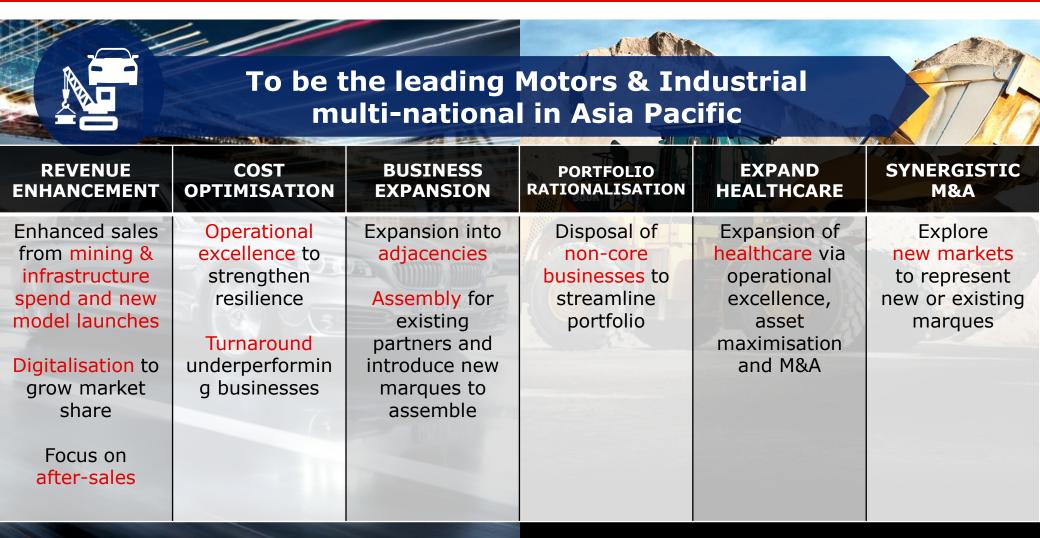
- Core businesses: Motors and Industrial core businesses provide the highest ROAIC for Sime Darby Berhad, historically
- Healthcare's ROAIC has improved due to better performance from the Malaysian operations
- Logistics' ROAIC is lower due to its asset-heavy capital structure

Total Invested Capital: RM 17,364m

Value Creation Plan

Strategic Plans to Deliver Returns and Growth





Business Characteristics

High volume, low margin business with large footprint across Asia; strong partnerships

Cyclical business

Business dependent on commodity cycle (coal, O&G) for Industrial and model cycle for Motors

BMW sales expected to pick up with **popular** new models

Industrial benefiting from pick up in coal prices

BMW X5 2019

22% Coal % of world energy consumption by 2040(1)

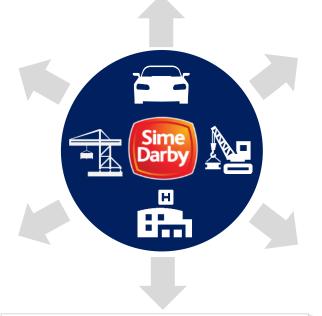
Broad footprint across Asia Pacific



- Large network and strong "know how" in the **Asia Pacific** region
- Diversified operational footprint with **exposure to** emerging markets and developed economies
- Proxy to key macro trends i.e. growing Asian affluence (BMW), demographics (Healthcare) and commodity upcycle (Industrial)

High volume, low margin business

Business is characterized by high unit sales and low trading margins (~3%). However, if working capital is managed well, cash flows are significant and ROIC can be high.



Capital requirement not strenuous

Undemanding capex requirements which largely revolve around showroom upgrades and warehouses

Long-standing partnership with premium brands

Partner of choice for MNCs who wish to expand in Asia





Healthcare a hidden gem



- Premium hospitals in Indonesia and Malaysia tap into growing affluence in the region
- Significant expansion opportunities in other Asian markets by leveraging on brand
- Asian healthcare business supported by strong valuations

Low gearing, room for expansion

19.6%

Ample debt headroom for strategic Debt to equity ratio **expansion** and M&As

13 (1) Source: Wood Mackenzie

Executive Leadership

Qualified & Experienced Management Team





Dato' Jeffri Salim Davidson

Group Chief Executive Officer

- Appointed Deputy Group CFO in 2016 and previously Senior Vice President of Industrial Division (China, Singapore & Power Systems)
- Held various senior leadership positions in Sime Darby Berhad including the Finance Director of Tractors Malaysia Sdn Bhd and Managing Director of China Engineers Limited
- Holds a BSc in Geology from University College London (United Kingdom), and a Chartered Accountant (ICAEW) by profession



Andrew Basham

Managing Director, Sime Darby Motors

- Appointed as Managing Director of Motors Division in March 2018, with over 20 years experience in the motors distribution business
- Prior to joining Sime Darby, Andrew was the Managing Director for Lei Shing Hong Automotive in Hong Kong, overseeing the retail and importation of Mercedes-Benz and Porsche vehicles in Korea, Australia, Vietnam, England, Germany and Cambodia
- Andrew is a member of the Institute of Chartered Accountants in Australia



Mustamir Mohamad

Group Chief Financial Officer

- Appointed as Head of Group Finance for Sime Darby Group in 2014
- Previously served in various senior positions in Sime Darby, including Head of Strategy & Business Development in Sime Darby Plantation; Head of EVP Office, Sime Darby Plantation; and Senior Manager of Value Management in Group Strategy, Sime Darby Berhad
- Holds a degree in Accounting and Finance from the London School of Economics and Political Science, is a Fellow of ICAEW and a member of the Malaysian Institute of Accountants (MIA)



Scott William Cameron

Managing Director, Sime Darby Industrial

- Appointed as Managing Director of Industrial Division in 2007
- 25 years of experience in the Caterpillar family. Began his career with Price Waterhouse in Brisbane, Sydney and New York before joining Hastings Deering (Australia) Limited as the Finance Director in 1992. Currently the Dealer Principal of the Hastings Deering Group
- Holds a degree in Commerce from University of Queensland.
 He is a Fellow of the Institute of Chartered Accountants in Australia and a Fellow of the Australian Institute of Company Directors



Datuk Thomas Leong Yew Hong

Group Chief Strategy Officer

- Appointed as Head of Strategy and Corporate Finance for Sime Darby Group in 2016
- Previously Executive Vice President of Maybank's Group Strategy & Business Development and has held senior positions in Accenture and Deloitte Consulting, based in Australia, Hong Kong and Malaysia
- Holds a BSc in Software Engineering from Australian National University, and an MBA (International Corporate Finance) from University of Sydney



Timothy Lee Chi Tim

Managing Director, Sime Darby Logistics

- Appointed as Managing Director of Logistic Division in 2011
- Over 20 years of operational experience in the ports and container terminal management industry in Hong Kong
- Serves as the Operations Manager of the Hong Kong Business Unit for Modern Terminals Limited (the second largest port operator in Hong Kong) prior to joining Sime Darby



Motors Division

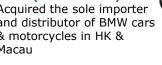
History & Key Milestones





BMW (HK & Macau)

Acquired the sole importer and distributor of BMW cars & motorcycles in HK & Macau





Ford

981

H

in Malaysia



Appointed authorised sole importer & distributor of BMW in Malavsia



New Zealand

Acquired 80% of Continental Car Services Ltd i.e. multi-franchise dealership based in Auckland



Trucks (New Zealand)

Investment in the truck business in New Zealand (Mack, Renault & Hino)







2010

Malaysia & China

- Appointed distributor & retailer of Porsche in Malavsia
- Added the Lamborghini marque to its retail business in China



Rolls Royce Macau, **Porsche Sydney**

- Rolls Royce Macau dealership commenced operations
- Acquired Porsche Sydney





Jaguar & Land Rover (Malaysia), Ferrari (Brisbane)

- Obtained sole distributorship of Jaguar & Land Rover in Malaysia
- Added Ferrari to Brisbane, Australia









Fiat & Alfa Romeo (Australia) Addition of Fiat & Alfa Romeo dealerships in Australia



2018





Entered hire & drive business

through the Hertz franchise for Malaysia and Brunei









K PEUGEOT **Peugeot Motors**

BMW (Singapore)

Won the BMW AG

the highest BMW

sales worldwide

award for achieving

Appointed distributor of Peugeot Motors in Australia & New Zealand



нуппові

Hyundai Malaysia Acquired Hyundai business and Inokom

assembly facility in Malaysia



Vietnam, Taiwan, Malaysia, Australia

- Acquired official BMW & Mini importer & distributor for Vietnam
- Appointed sole distributor for Kia in Taiwan
- Commenced assembly of Mazda vehicles in Inokom for export to Thailand
- Acquired BMW Brisbane, Australia







Malaysia, Australia Launch of BMW

- engine assembly facility in Kulim
- Acquisition of Volvo dealership in Australia









We represent strong luxury and mass market brands across APAC

Australia

Thailand













New Zealand













P HYUNDAI

Э НҮППОЯІ

Assembly (Inokom)





Focused on Expansion in Asia Pacific

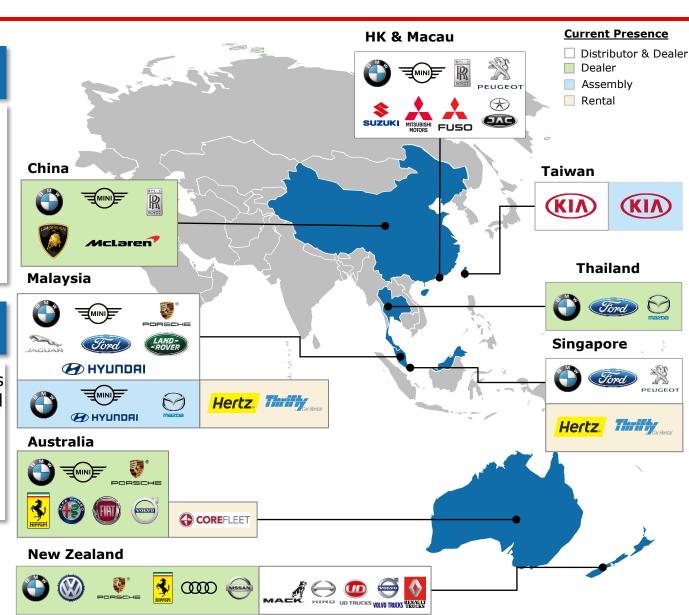


Countries & Achievements

- One of the largest BMW dealer globally
- One of Top Rolls Royce dealers in Asia Pacific
- A leading Distribution group in Malaysia
- A leading Commercial Vehicle Distributor in NZ

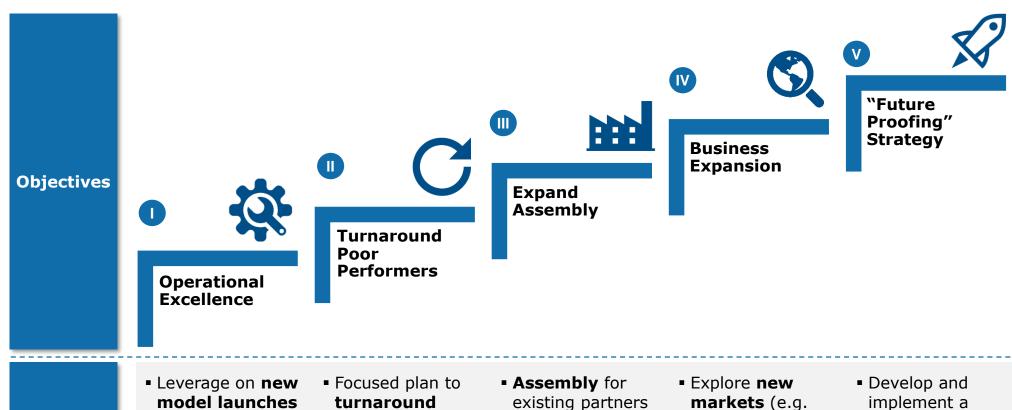
Key Strategic Partners

- BMW (44 years) Eight markets
- Ford (37 years) Singapore and Malaysia
- Porsche (30 years) Malaysia,
 Australia and New Zealand
- Hyundai (14 years) Malaysia and Taiwan





Focus on new model launches, expand assembly, M&A for new territories and marques



Levers

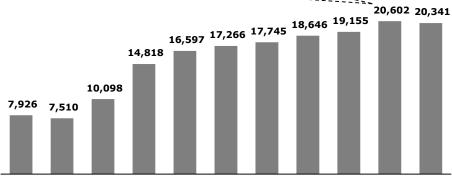
- Focus on growth and efficiency of used cars and aftersales to improve margins
- underperforming businesses
- (Hyundai and BMW) for ASEAN Region
- Introduce new margues to assemble for local and export markets
- Indonesia and Philippines) to represent new or existing marques
- Represent **new** marques in new or existing markets
- **Digital** transformation **strategy** across the operations

Key Financial Highlights



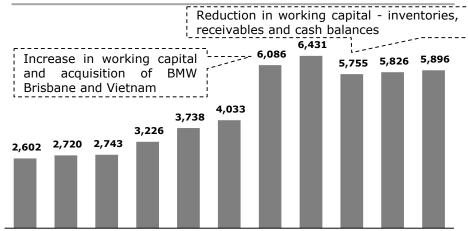
Revenue (RM mm)

Record sales of the trucking business across all brands in NZ, higher sales volume in China and increased COE quota & timely launches of new BMW models in Singapore



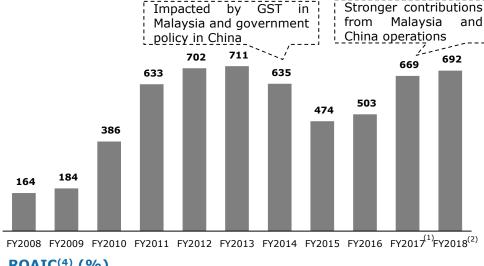
FY2008 FY2009 FY2010 FY2011 FY2012 FY2013 FY2014 FY2015 FY2016 FY2017 FY2018

Invested Capital(3) (RM mm)

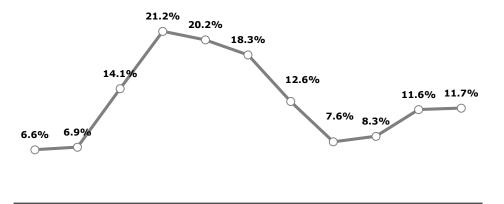


FY2008 FY2009 FY2010 FY2011 FY2012 FY2013 FY2014 FY2015 FY2016 FY2017 FY2018

PBIT (RM m)



ROAIC(4) (%)



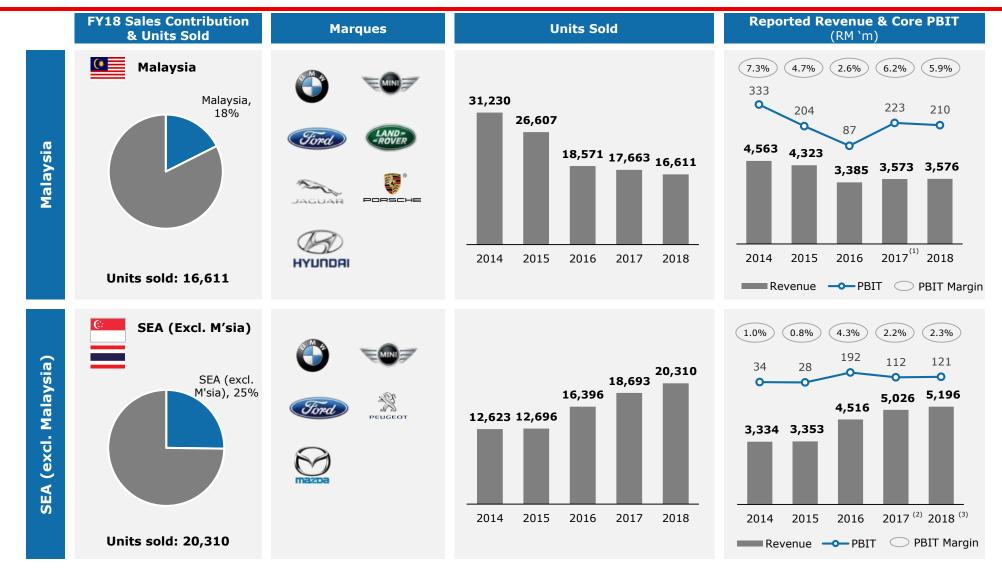
FY2008 FY2009 FY2010 FY2011 FY2012 FY2013 FY2014 FY2015 FY2016 FY2017 FY2018

- Excludes impairments of RM199m relating to Vietnam and gains on property disposal of RM50m
- Invested capital is calculated as total assets (excluding tax assets and intercompany balances) less operating liabilities (i.e. all liabilities except borrowings, intercompany balances, leases and tax liabilities
- (4) ROAIC is calculated as PBIT divided by average invested capital

⁽¹⁾ Excludes losses on Vietnam operations (RM66m) and gains on property disposals (RM30m)

Units Sold, Revenue & PBIT by Region (1/2)





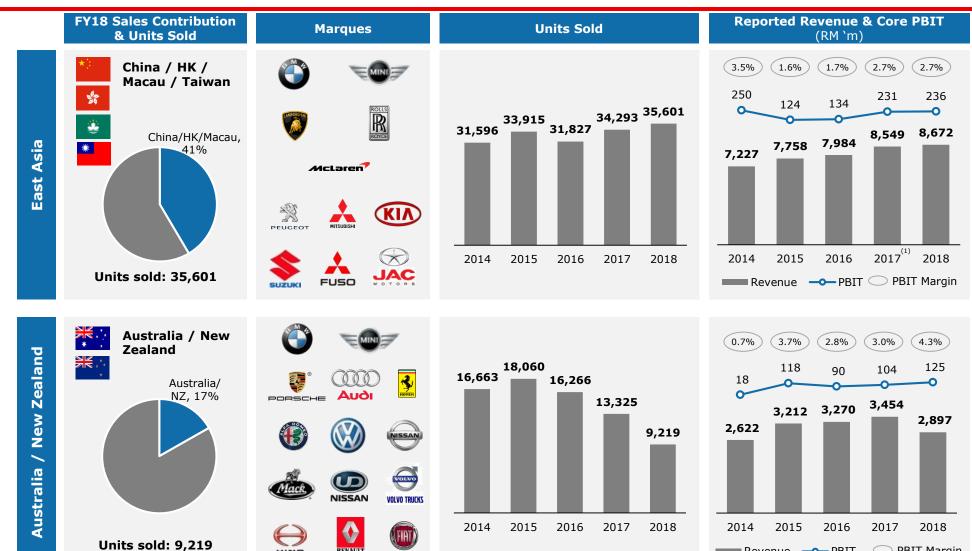
⁽¹⁾ Excludes land compensation of RM9m

⁽²⁾ Excludes a goodwill impairment of RM19m and provision on inventories of RM18m in Vietnam

⁽³⁾ Excludes impairment of distribution rights or RM61m and writedown of inventories amounting RM89m in Vietnam Source: Audited accounts, Corporate presentation

Units Sold, Revenue & PBIT by Region (2/2)



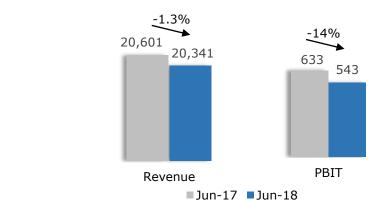


(1) Excludes land compensation of RM41m Source: Audited accounts, Corporate presentation Revenue — PBIT

PBIT Margin

Improved performance in China region





■Jun-17	■Jun-18
J U /	J U U

In RM Million	FY2017	FY2018
China, HK, Macau & Taiwan	8,550	8,672
Singapore & Thailand	4,548	5,127
Malaysia	3,571	3,576
Australia & NZ	3,454	2,897
Vietnam	478	69
Total Revenue	20,601	20,341
China, HK, Macau & Taiwan	201	236
Singapore & Thailand	141	121
Malaysia	223	210
Australia & NZ	104	125
Total Core PBIT	669	692
Vietnam	(66)	(199)
Property disposal/compensation	30	50
Total PBIT	633	543
PBIT margin	3.1%	2.7%
Core PBIT margin	3.3%	3.4%
ROIC	10.9%	9.2%

China, HK, Macau, Taiwan

- Higher volume from luxury cars in Hong Kong
- Financial performance in Taiwan improved due to new models being launched and growing dealer network

Singapore, Thailand

 Includes share of loss from associate (Munich Auto) of RM10m

Malaysia

 Higher corporate costs despite higher sales volume due to zero-rated GST in June 2018

Australia, NZ

 Higher profit after the divestment of loss-making operations and improved light commercial rental business due to mining recovery

Vietnam

• Impairment of distribution rights (RM61m) and write-down of inventories (RM89m)

Property Disposal

- Land/property compensation: China (RM41m) and Malaysia (RM9m)
- FY2017: Disposal of property in Hong Kong







BMW 7 Series October 2018



Ford Ranger October 2018



Hyundai Tuscon October 2018

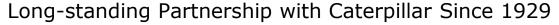


BMW X5 November 2018

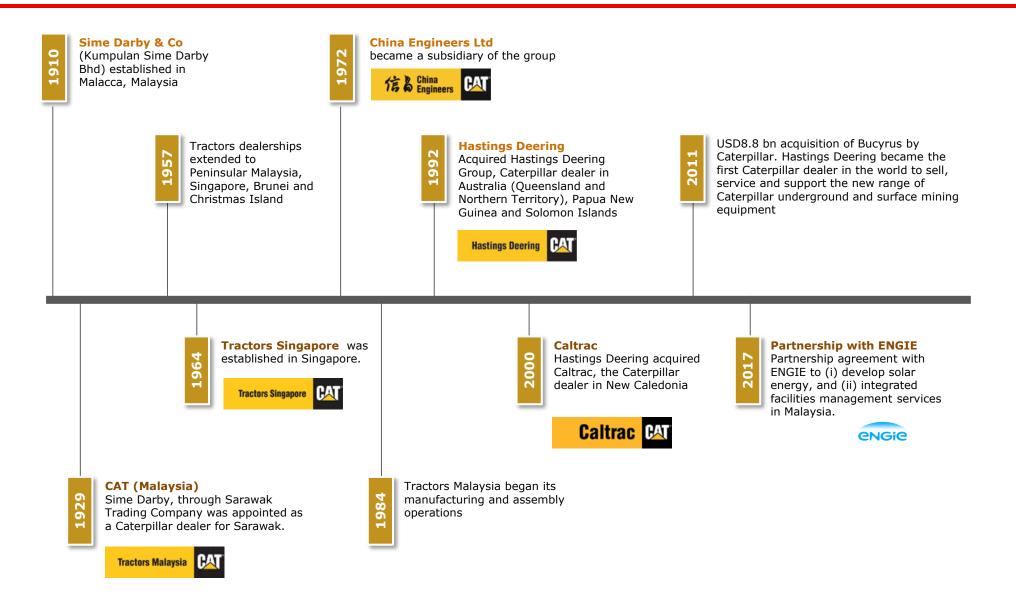


Industrial Division

History & Key Milestones













CAT Dealer Operations





Tractors Malaysia

Singapore, Maldives, Christmas Island







Southeast China (Province of Guangdong, Guangxi, Hainan, Fujian, Hunan, Jiangxi) and Xinjiang



Australia (Queensland & Northern Territory), PNG &





New Caledonia

Allied Brands Group



TERBERG

Malaysia (via JV with Kubota Corp & Marubeni Corp)

Asia Pacific

Benschop)

Malaysia

Korea

region



Philmac

POWER TEAM

Hong Kong & Macau, China



Hong Kong &



SULZER (C)

TMB Power

Malaysia, Christmas Island (Indian Ocean), Singapore

HILEH Parker Racor

(JV with Terberg



AUSTCHROME

China

Macau











ALEXANDER MEGRY Kubota





Vietnam

Maldives





Energy Solutions Group



telecom

**PULSAFEEDER



Motion Smith











*

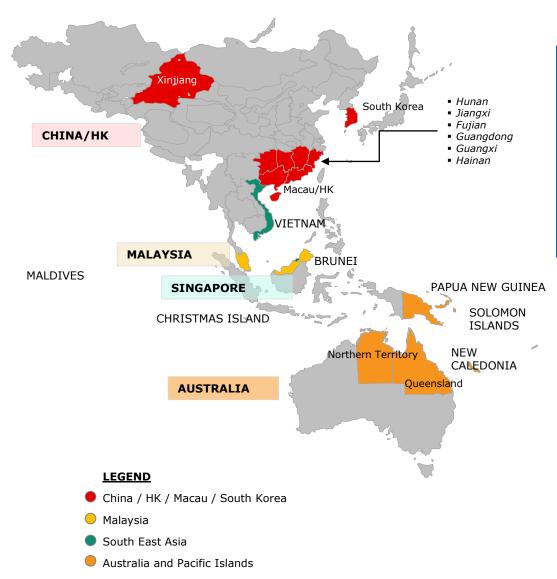
SULLAIR:

Australia, Malaysia & Singapore

Singapore



Regional Presence Across 17 Countries and Territories, Supported by a Network of Branches



- Principal activities
 - Sale, rental and used equipment of Caterpillar equipment and engine
 - Sale of parts, service maintenance, equipment monitoring system and technology equipment's
- Regional presence: 14 countries & territories⁽¹⁾
- No. of branches: **109**⁽²⁾
- Orderbook: RM2.74 bn (as at 30 June 2018)
- Total no. of employees: 8,151 (as at 31 May 2018)

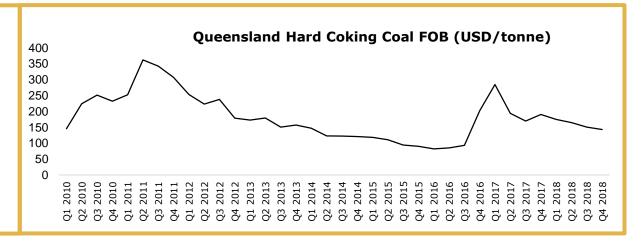
Regional industry presence	No. of branches ⁽¹⁾	Construc -tion	Forestry	Mining	Quarry	Power Systems
China & HK, Macau	63	✓		✓	√	✓
South East Asia	23 (4 depot & 7 CAT rental stores)	✓	✓			√
Australasia	23	√		√		

Note: (1) Regional presence defined as locations in which Sime Darby Industrial has assets or employees; (2) Refers to Caterpillar branches only

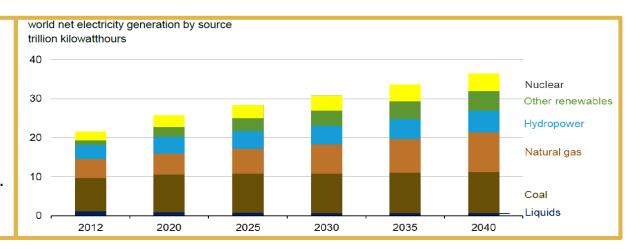
Key Industry Highlights



- Metallurgical coal prices have stabilised around
 USD200/tonne vs. average FOB cost for Queensland producers of USD100/tonne.
- The return to profitability has sparked renewed capital investment by BHP Billiton



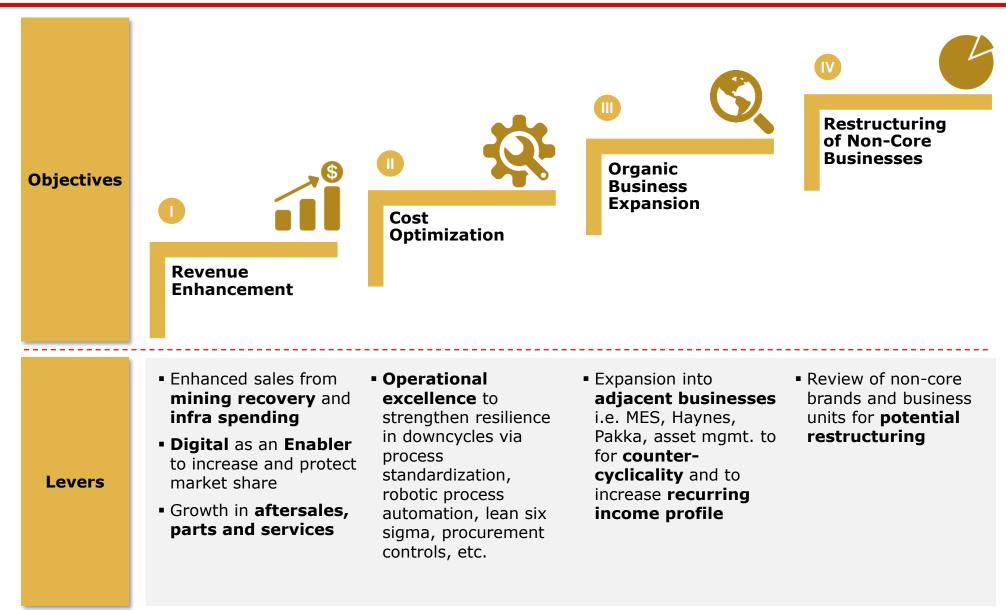
- Coal will continue to remain relevant as a source of power for the next two decades.
- Utilisation is projected to remain constant at 10 trillion kilowatt hours, ~30% of fuel requirements.



Source : EIA International Energy Outlook 2016



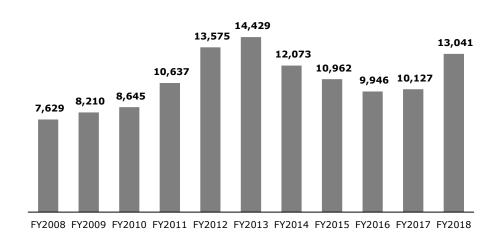
Leverage on commodity upswing, digital as key enabler, enhance recurring income profile



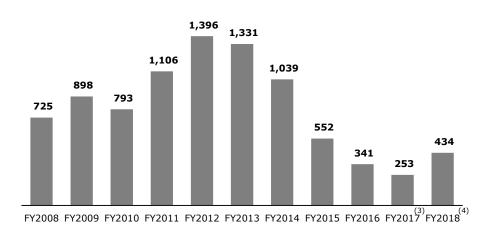
Key Financial Highlights



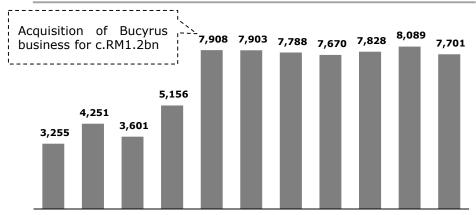
Revenue (RM m)



PBIT (RM m)

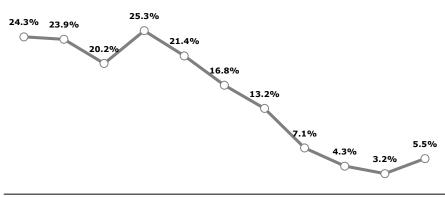


Invested Capital⁽¹⁾ (RM m)



FY2008 FY2009 FY2010 FY2011 FY2012 FY2013 FY2014 FY2015 FY2016 FY2017 FY2018

ROAIC⁽²⁾ (%)



FY2008 FY2009 FY2010 FY2011 FY2012 FY2013 FY2014 FY2015 FY2016 FY2017 FY2018 (4)

Note:

- (1) Invested capital is calculated as total assets (excluding tax assets and intercompany balances) less operating liabilities (i.e. all liabilities except borrowings, intercompany balances, leases and tax liabilities (2) ROAIC is calculated as PBIT divided by invested capital
- (3) Excludes impairments and provisions of RM257m related to Bucyrus
- (4) Excludes RM178m gain on property disposal

Revenue & PBIT by Region (1/2)

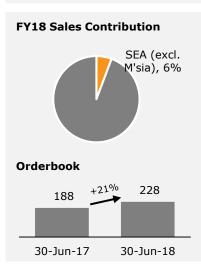
FY18 Sales Contribution &



Malaysia

YoY Orderbook FY18 Sales Contribution Malaysia 9% Orderbook 408 389

30-Jun-18



30-Jun-17




Engines

Excavators

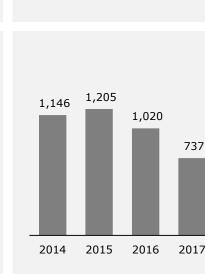
Marine engines

Parts & Services

Rental & Used Equipment



Wheel loaders



1,423

2014

1,230

2015

Revenue (RM 'm)

993

2016

1,184

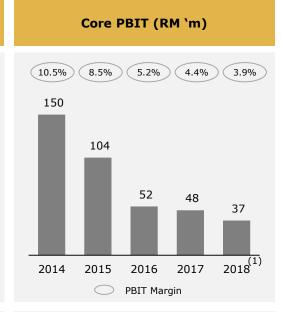
2018

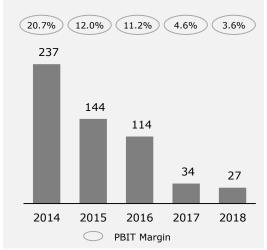
747

2018

1,099

2017



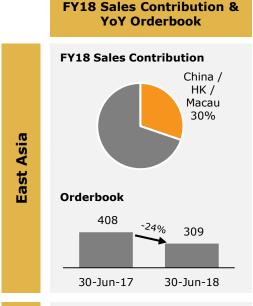


SEA (excl. Malaysia)

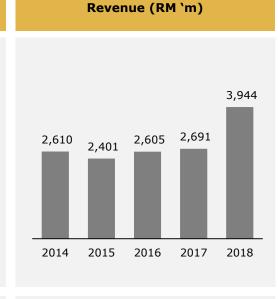
(1) Excludes gain on property disposal of RM9m

Revenue & PBIT by Region (2/2)

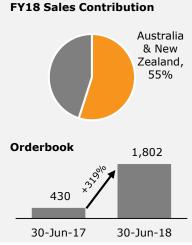




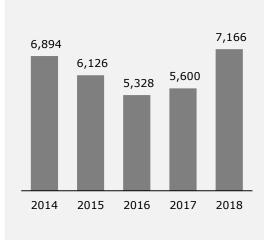


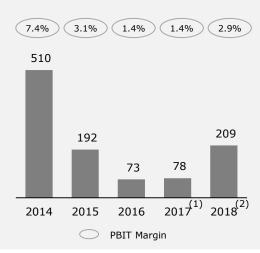












Note:

Pacific Islands

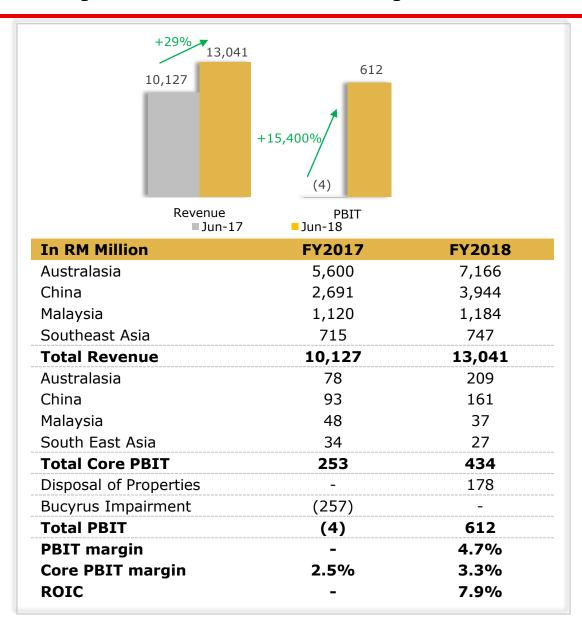
ø

Australia

- (1) Excludes impairments and provisions of RM257m related to Bucyrus
- (2) Excludes gain on property disposal of RM169m



Strong demand from Australia mining and China infrastructure spending



Australasia

- Improved contribution from equipment deliveries to both mining and construction sectors
- Product support business segment (mainly parts) attributed to higher sales from increased mining activities

China

 Higher deliveries of new equipment and improved contribution from product support in growing construction sector and initiatives in infrastructure developments

Malaysia

 Weaker results mainly from lower product support sales and low milestone billings from ongoing projects

South East Asia

 RM20m share of losses from associate (APAC Energy Rental) (FY2017: RM14m)

Property Disposal

 Gains from disposal of properties amounting to RM169m in Australia and RM9m in Malaysia



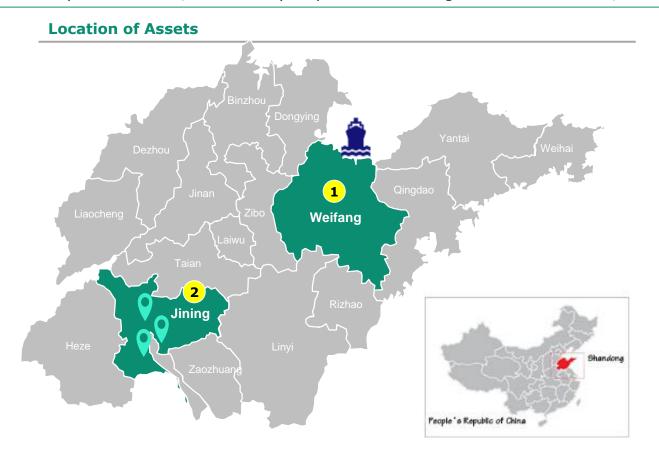
Logistics Division

Business Overview



Well-connected major multipurpose port in the Yellow Delta River

- Sime Darby Logistics is the primary operator of Weifang Port, of which operations cover dry bulk, break bulk, liquid bulk, general cargo and container handling services.
- The Division also operates three river ports located in Jining, Shandong Province. The Jining Ports provide basic port related services such as stevedoring and storage services primarily for coal and coal-related products
- In September 2018, successfully disposed of Weifang Water for RM270m, locking in an RM70m profit.



Annual Throughput & Capacity

1 Weifang Port (Sea Port)

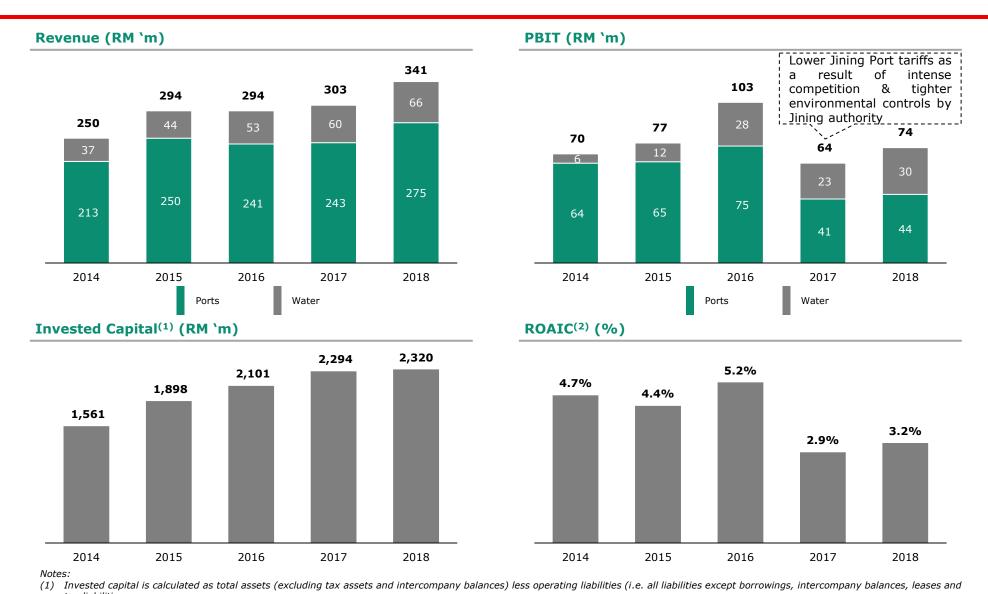
	FY2018
Throughput - bulk	21.7 mm MT
Throughput - container	240.5 k TEU
Capacity - bulk	20.0 mm MT
Capacity - container	463.2 k TEU
Target Capacity - bulk (FY2020)	40.6 mm MT

2 Jining Ports (River Port)

	FY2018
Throughput	10.9 mm MT
Capacity	16.4 mm MT
Target Capacity (FY2020)	18.7 mm MT

Key Financial and Operational Highlights



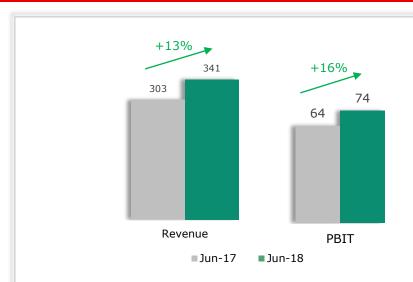


tax liabilities
(2) ROAIC is calculated as PBIT divided by average invested capital

Sime Darby Logistics

Higher port throughput; Gain on Weifang Water disposal





In RM Million	FY2017	FY2018
Ports	243	275
Water	60	66
Total Revenue	303	341
Ports	46	44
Water	22	28
Forex	(4)	2
Total PBIT	64	74
PBIT margin	21.1%	21.7%
ROIC	2.8%	3.2%

Ports

- Higher general cargo and container throughput
- FY17 includes RM10m gain on disposal of 50% equity interest in Weifang Sime Darby West Port

Water

 Higher profit from Weifang Water mainly due to cessation of depreciation and amortisation of its operations following its classification as a disposal group

Forex

 Mainly from translation of RMB loans given to JVs to HKD

32.6 million MT

General cargo throughput (FY2017: 31.1 million MT)

240,536 TEU

Container throughput (FY2017: 219,778 TEU)

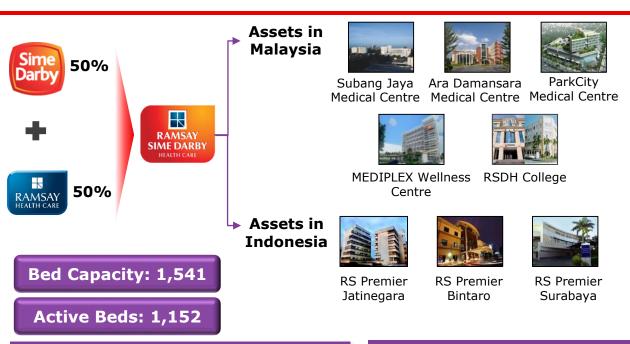


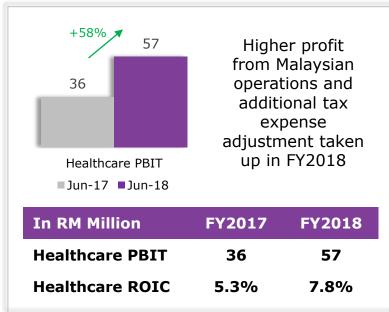
Healthcare Division

Ramsay Sime Darby Health Care

Sime Darby

Premium hospitals in Malaysia and Indonesia with good earnings growth





Asia-focused Portfolio

China Myanmar HK Macau Vietnam Thailand Malaysia Singapore Indonesia Existing presence Target markets Philippines

Demographic Trends

- Fast growing sector in Asian emerging markets due to population growth & increasing life expectancy
- Rising affluence in Asia

Organic Growth Driving cost reduction and attaining operational excellence will also drive profit growth

Availability of Opportunities

Strategic partnerships in Asia

Positive Prospects



Others

Malaysia Vision Valley Land

~8,800 acres of land - Option to sell to SD Property



Highlights of MVV

MVV is a large scale project announced by the Malaysian Prime Minister during his 2016 Budget speech, and is a component of the Government's 11th Malaysia Plan and the National Transformation Plan.

Tenure of development **30-year project**

Total development area **379,000 acres**

Coverage area
Seremban and Port
Dickson in Negeri
Sembilan



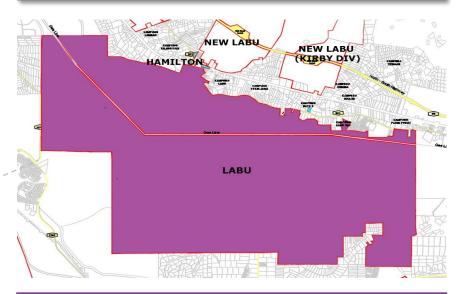
The area is intended to focus on 4 key development drivers:

- High-technology manufacturing
- Tourism
- Skill-based education and research
- Specialised services

MVV development is expected to:

- ✓ Attract investments of RM290bn by 2045
- ✓ Create 1.38 million new job opportunities

Option to sell ~8,800 acres



- Sime Darby Berhad holds c.8,800 acres of land in MVV area, acquired for RM2.5 bn in FY17
- Signed 29 option agreements with SD Property for the potential sale of 29 parcels
- The options are valid for a 5-year period (plus 3 years extension option)
- The timing of exercise of the option by Property will be dependent on the MVV development plan which is currently being developed
- Transfer value will be based on market price at the point of exercise

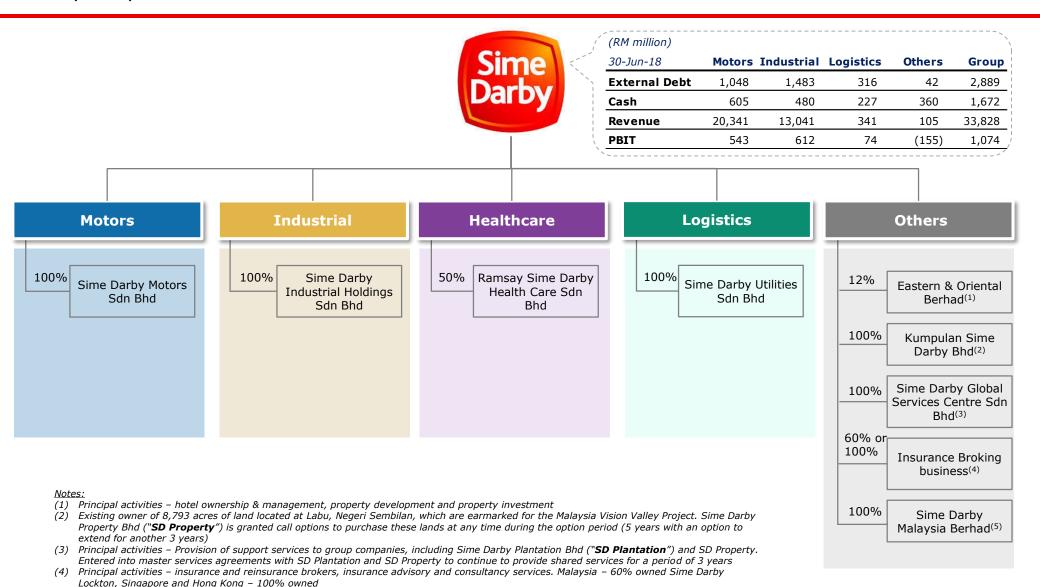


Appendices

Sime Darby Berhad

Group Corporate Structure





Principal activities - holding of trademarks (SIME DARBY mark, logo and tagline). Entered into trademark and brand license agreement with SD

Plantation and SD Property for the licence of the trademarks for a period of 4 years

Sime Darby Berhad

FY2018 Balance Sheet



(FYE June 2018; RM million)	Motors	Industrial	Logistics	Healthcare & Others	Total
Fixed Assets	3,291	2,735	1,715	23	7,764
Assocs, JVs & Investments	336	100	424	979	1,839
Inventories	3,762	3,447	1	-	7,210
Receivables	2,627	2,319	300	467	5,713
Tax Assets	249	161	34	215	659
Cash	605	480	227	360	1,672
Total Assets	10,870	9,242	2,701	2,044	24,857
Shareholders' Equity	4,462	3,179	708	6,021	14,370
Non Controlling Interests	18	266	103	2	389
Total Equity	4,480	3,445	811	6,023	14,759
Payables	2,924	3,182	347	381	6,834
IG balances	2,178	1,008	1,222	(4,408)	-
Borrowings & Leases	1,048	1,483	316	42	2,889
Tax Liabilities	240	124	5	6	375
Total Liabilities	6,390	5,797	1,890	(3,979)	10,098
Total Equity & Liabilities	10,870	9,242	2,701	2,044	24,857
Invested Capital ¹	7,700	5,896	2,320	1,448	17,364
Debt/Equity (%)	23.4%	43.0%	39.0%	0.7%	19.6%

Notes:

⁽¹⁾ Invested capital is total assets (excluding tax assets and intercompany balances) less operating liabilities (i.e. all liabilities except borrowings, intercompany balances, leases and tax liabilities



Thank You